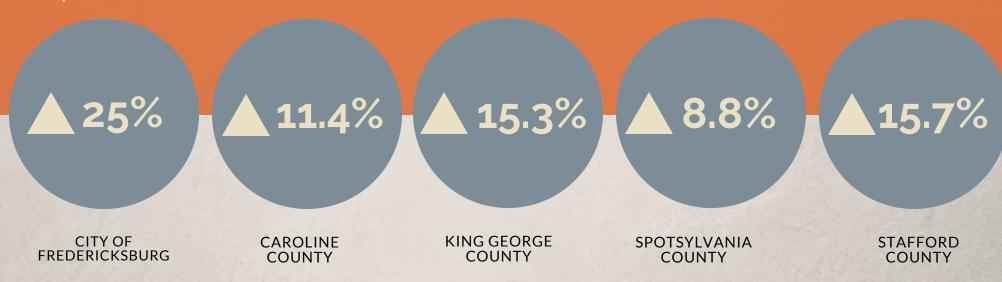


A PROFILE OF DEMOGRAPHIC, ECONOMIC, AND HOUSING MARKET CONDITIONS

Prepared by the Fredericksburg Area Association of Realtors®

## POPULATION HIGHLIGHTS

Population Increase from 2007 - 2015



Population

27,500	29,349	24,933	127,691	137,145

Median Income

\$51,762	\$59,227	\$81,688	\$78,125	\$97,144

### OWNERS VS. RENTERS

#### **City of Fredericksburg**

Median Income of Owners

\$97,383

Median Income of Renters

\$39,347

#### **Caroline County**

Median Income of Owners

\$66,728

Median Income of Renters

\$43,594

#### **King George County**

Median Income of Owners

\$93,157

Median Income of Renters

\$56,637

#### **Spotsylvania County**

Median Income of Owners

\$90,872

Median Income of Renters

\$50,869

#### **Stafford County**

Median Income of Owners

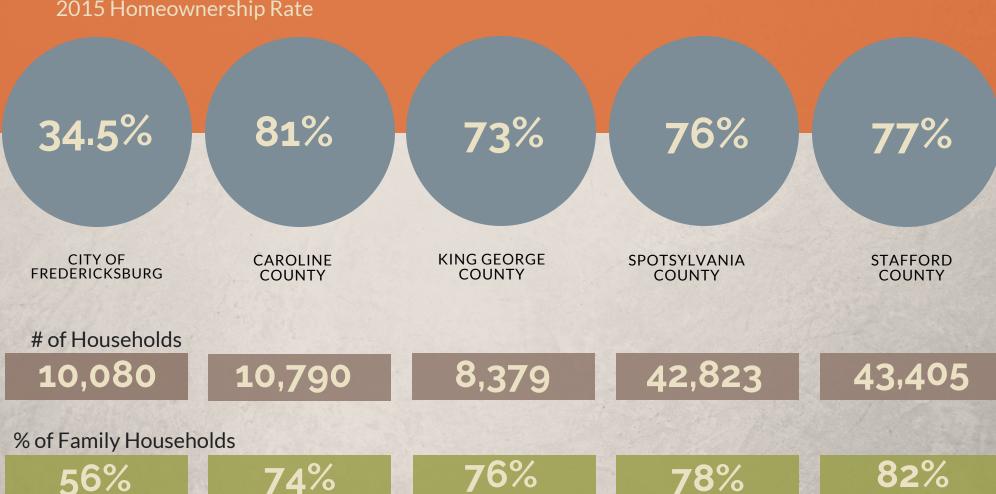
\$113,224

Median Income of Renters

\$55,679

### DEMOGRAPHIC HIGHLIGHTS

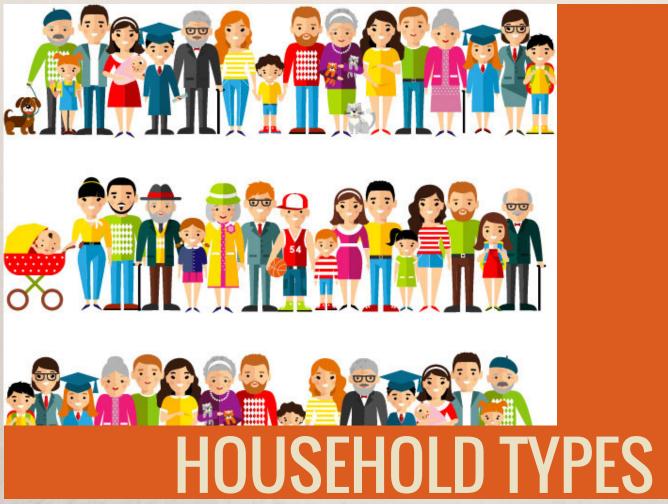


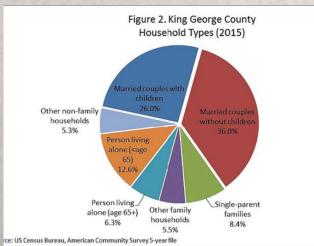


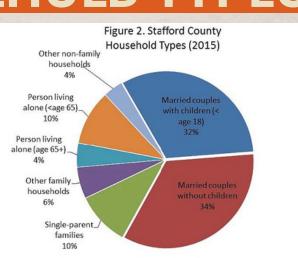
## HOUSING COST BURDEN

Definition of cost-burdened: spending more than 30% of income on housing expenses

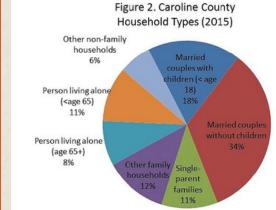
A	City of Fredericksburg	Caroline County	King George County	Spotsylvania County	Stafford County
Renters	51%	48%	36%	52%	55%
Owners	21%	22%	23%	25%	22%



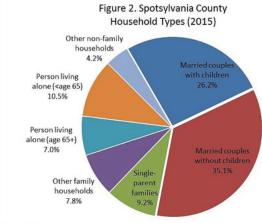




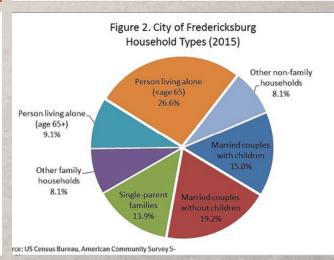
Source: US Census Bureau, American Community Survey 5-year file



arce: US Census Bureau, American Community Survey 5-year file

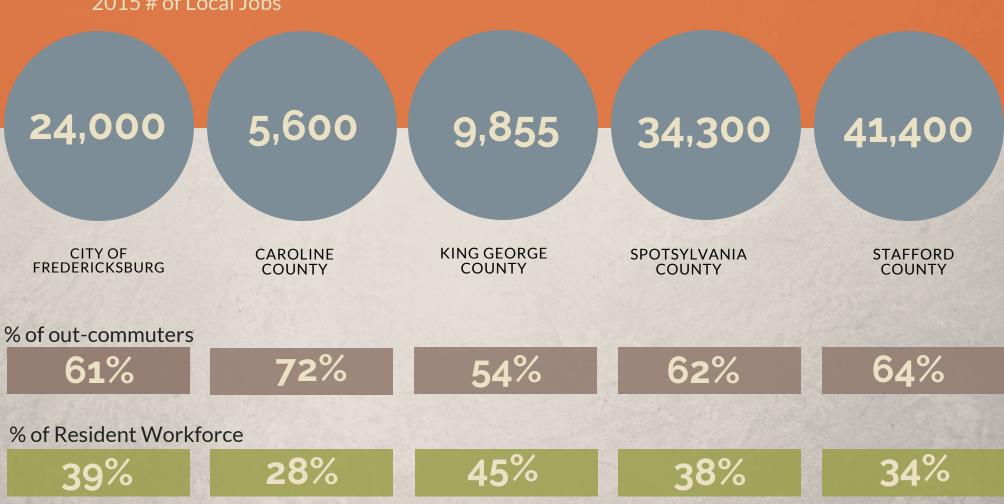


Source: US Census Bureau, American Community Survey 5-year file



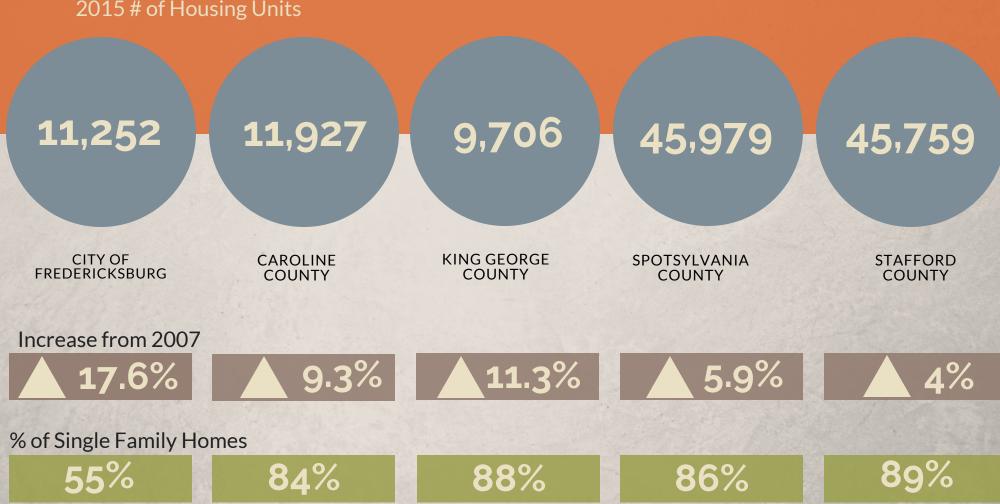
### **ECONOMIC HIGHLIGHTS**





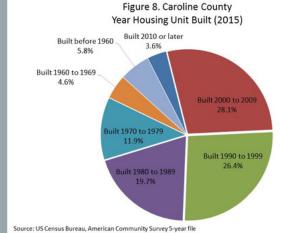
### HOUSING STOCK HIGHLIGHTS

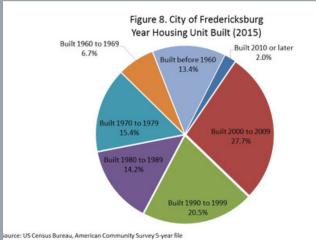
2015 # of Housing Units

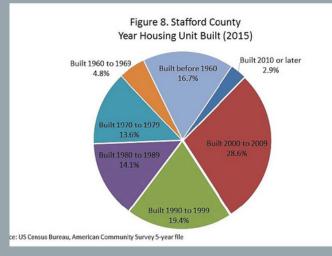


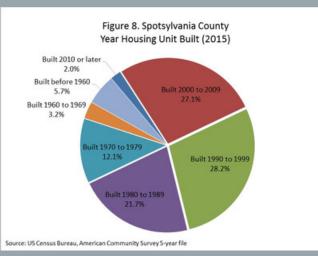
# AGE OF HOUSING

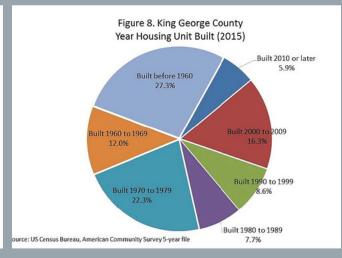












### HOUSING PROJECTIONS

# of Housing Units Needed to Accommodate Projected Growth in the Next 15 Years





